

FORT WORTH.

Funding Source	2019-2020	2020-2021	Increase/ (Decrease) Amount	Increase/ (Decrease) %
Community Development Block Grant (CDBG)	\$ 7,270,678	\$ 7,412,093	\$ 141,415	1.95%
HOME Investment Partnerships Program (HOME)	\$ 2,662,983	\$ 2,896,282	\$ 233,299	8.76%
Emergency Solutions Grant (ESG)	\$ 616,266	\$ 638,858	\$ 22,592	3.67%
Housing Opportunities for Persons with AIDS (HOPWA)	\$ 1,505,634	\$ 1,695,926	\$ 190,292	12.64%
TOTAL FUNDS	\$12,055,561	\$ 12,643,159	\$ 587,598	4.87%

Grant Period: October 1, 2020 – September 30, 2021



Activity	Funding Re	e comme nde d
Public Services (15% Cap)	\$	1,111,814
Housing Programs:		
- REACH / Project Ramp	\$	115,000
- Priority Repair Program (Project Funds)	\$	1,100,000
- Cowtown Brushup (Trinity Habitat subrecipient contract)	\$	455,000
- Habitat Preserve A Home	\$	400,000
- Rehab/Construction Management (Program Delivery)	\$	606,553
- Homebuyer Assistance/Housing Services (Program Delivery)	\$	171,666
Grant Match for LeadSafe	\$	750,000
FW Housing Solutions Stop Six/Cavile Choice Neighborhood Grant	\$	750,000
General Administration (20% Cap)	\$	1,482,419
Major Projects: Palladium Fain New Construction of Affordable Housing	\$	469,641
Grand Total, 2020-21 Program Year CDBG Funds	\$	7,412,093
Previously Received Program Income To Be Allocated to Palladium Fain	\$	330,359
Previously Received Program Income To Be Allocated to Azalea West Affordable Housing Project	\$	490,000
Estimated New Program Income To Be Allocated to Priority Repair Program	\$	75,000

### **CDBG Public Service Recommendations**

Organization	Program	Strategic Goal	2019-20 Current Funding	2020-21 Funding Request	Funding Recommended
Housing Channel	Housing Counseling & Education	Affordable Housing	\$ 125,000	\$ 125,000	\$ 125,000
Sixty and Better*	Active, Engaged Lifestyles	Aging in Place	N/A	\$ 40,000	\$ 40,000
Sixty and Better	Senior Transportation	Aging in Place	\$ 115,000	\$ 125,000	\$ 75,000
Meals on Wheels	Home Delivered Meals	Aging In Place	\$ 70,000	\$ 100,000	\$ 71,814
Presbyterian Night Shelter	Moving Home Case Management & Diversion Services for Homeless	Homeless Services	\$ 145,601	\$ 205,000	\$ 145,000



#### **CDBG Public Service Recommendations**

Organization	Program	Strategic Goal	2019-20 Current Funding	2020-21 Funding Request	Funding Recommended
The Ladder Alliance	Workforce Development for Women Victims of Domestic Violence and Low-Income Women	Poverty Reduction and Household Stabilization	\$ 70,000	\$ 125,000	\$ 80,000
Guardianship Services, Inc.	Financial Exploitation Prevention Workshops in the City of Fort Worth	Poverty Reduction and Household Stabilization	\$ 70,000	\$ 100,000	\$ 70,000
Goodwill Industries of Fort Worth, Inc.	Goodwill Community Works	Poverty Reduction and Household Stabilization	\$ 90,000	\$ 129,758	\$ 90,000
Girls, Inc.	Whole Girl Approach for At- Risk Youth	Children/Youth Training and Mentoring	\$ 70,000	\$ 150,000	\$ 75,000
Camp Fire	After School Programs	Children/Youth Training and Mentoring	\$ 45,000	\$ 50,000	\$ 50,000
AB Christian Learning Center	Children's Defense Fund Freedom School Summer Reading Program	Children/Youth Training and Mentoring	\$ 45,000	\$ 125,000	\$ 50,000

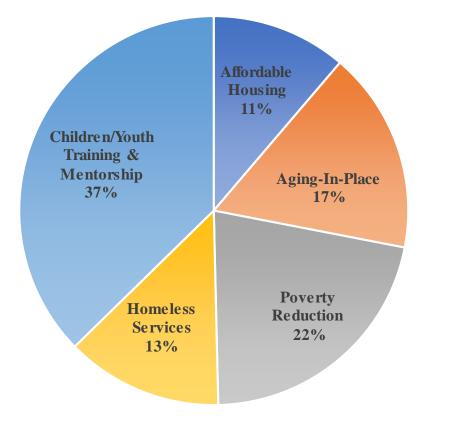
\*New agency/program



Organization	Program	Strategic Goal	2019-20 Current Funding	2020-21 Funding Request	Funding Recommended
Read Fort Worth*	Read Fort Worth Summer Scholars	Children/Youth Training and Mentoring	N/A	\$ 125,000	\$ 55,000
United Community Centers, Inc.	Educational Enrichment Program	Children/Youth Training and Mentoring	\$ 70,000	\$ 100,000	\$ 100,000
AB Christian Learning Center	After School Tutoring	Children/Youth Training and Mentoring	\$ 85,000	\$ 125,000	\$ 85,000
				TOTAL	\$ 1,111,814



**Recommendations by Consolidated Plan Goal** 



FORT WORTH.

Affordable Housing: \$125,000

- **Aging-In-Place: \$186,184**
- **Poverty Reduction: \$240,000**
- Homeless Services: \$145,000
- Children/Youth Training & Mentorship: \$415,000



FORT WORTH.

Activity	A	Amount
Homebuyer Assistance Program	\$	1,059,052
CHDO Set-Aside (HUD-Required 15%): Development Corporation of Tarrant County Single Family Infill (Polytechnic New Construction)	\$	434,442
CHDO Operating Costs (Development Corporation of Tarrant County)	\$	60,000
Grant Administration: (Limited to 10%)	\$	289,628
Major Projects:		
- Fort Worth Housing Solutions Stop Six/Cavile Choice Neighborhood Grant	\$	500,000
-Columbia at Renaissance Senior Housing, Multifamily Housing Phase II	\$	500,000
-Stop Six Model Blocks (maintain prior commitment of funds)	\$	53,160
Total 2020-21 HOME Funds	\$	2,896,282
Est. Program Income, Reserved for Homebuyer Assistance Program	\$	75,000
		7

\*CHDO (Community Development Housing Organization) – a private nonprofit, community-based, service organization that has, or intends to obtain, staff with the capacity to develop affordable housing for the community it serves.



Organization	Program	2019-20 Current Funding		Current 2020-21 Request				nding nmended
Presbyterian Night Shelter	Emergency Shelter Services*	\$	145,000	\$	145,000	\$ 131,315		
Lighthouse for the Homeless	True Worth Place, Day Shelter*	\$	125,000	\$	177,000	\$ 177,000		
SafeHaven of Tarrant County	SafeSolutions for Fort Worth*	\$	75,000	\$	120,000	\$ 75,000		
Center for Transforming Lives	Rapid Re-Housing	\$	100,000	\$	153,322	\$ 100,000		
The Salvation Army	Homelessness Prevention	\$	118,049	\$	150,000	\$ 107,629		
		Public Services Subtotal		\$ 590,944				
		Administrative Costs**			\$ 47,914			
		ESG TOTAL			\$ 638,858			

Notes:

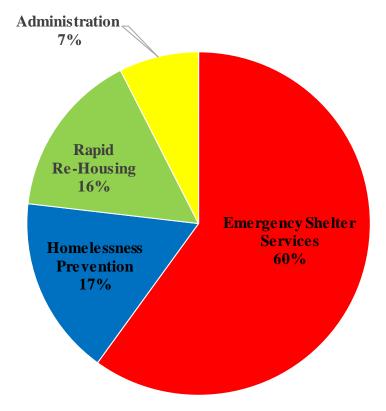
FORT WORTH.

\*ESG regulations limit "Shelter Services" to 60% of total grant award

\*\* Administrative Costs are capped at 7.5% of total grant award



2020-21 Proposed ESG Funding by Service Type



- Emergency Shelter Services: \$383,315
- Homelessness Prevention: \$107,629
- Rapid Re-Housing: \$100,000
- Administration: \$47,914

## **HOPWA Public Service Recommendations**

Organization	Program	2019-20 Current Funding		ent Funding		Funding Recommended	
	Supportive Services	\$	394,004	\$	475,460	\$	433,404
Tarrant County Samaritan	Facility-Based Operations	\$	136,003	\$	166,152	\$	149,603
Housing, Inc.	Tenant-Based Rental Assistance (TBRA)	\$	101,497	\$	110,998	\$	111,647
	Administration	\$	39,995	\$	51,574	\$	43,995
Tarrant County Samaritan Housing Subtotals		\$	671,499	\$	804,184	\$	738,649
	Supportive Services	\$	60,500	\$	58,829	\$	58,829
AIDS Outreach Center	Short Term, Rent, Mortgage, Utility (STRMU) Assistance	\$	120,000	\$	160,000	\$	160,000
	Administration	\$	5,500	\$	11,171	\$	11,171
	AIDS Outreach Center Subtotals	\$	186,000	\$	230,000	\$	230,000

## **HOPWA Public Service Recommendations**

Organization	Program	2019-20 Current Funding	2020-21 Funding Request	unding mmended
City of Fort Worth/ Community Action Partners	Tenant-Based Rental Assistance (TBRA)	\$ 479,000	\$ 526,399	\$ 526,399
	Supportive Services	\$ 123,966	\$ 150,000	\$ 150,000
	CFW/CommunityAction Partners Subtotal	\$ 602,966	\$ 676,399	\$ 676,399
			Public Services Total	\$ 1,645,048
			Administrative Costs**	\$ 50,878
			HOPWA TOTAL	\$ 1,695,926

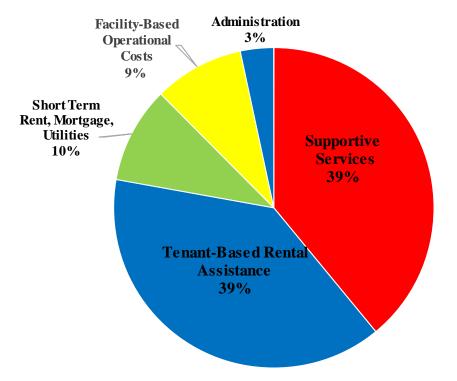
Note:

FORT WORTH.

\*\*HOPWA regulations limit Administrative Costs to 3% of total grant award

# **HOPWA Public Service Recommendations**

#### 2020-2021 Proposed HOPWA Funding



- Supportive Services: \$642,233
- Tenant-Based Rental Assistance: \$638,046
- Short Term Rent, Mortgage, Utilities: \$160,000
- Facility-Based Operational Costs: \$149,603
- Administration: \$55,166